

**Practice Filter** 



- ₩ Home
- Data Analytics
- **₩** Import
- QI Quality Improvement
- Practices
- User Management
- ( Settings
- Resource Centre

## **Diabetes Dashboard**

11,588 Total Population

4,224 Total Active Patients

473 Total T2DM Patients

200

150

100

50

Low risk 10-20

20-30

30-40

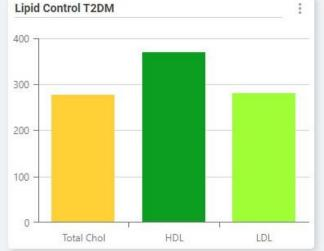
40-50

14.18% Percentage Adults with T2DM

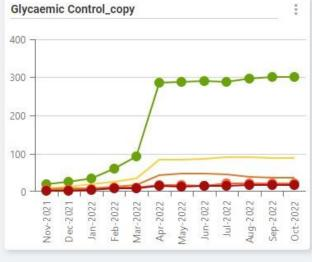


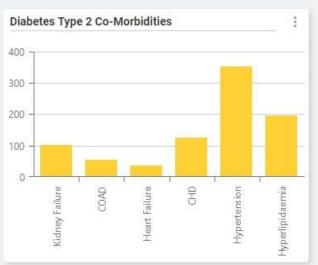


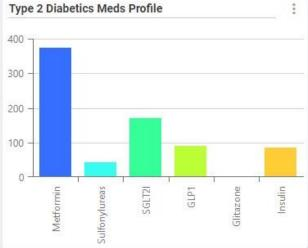












Practice Filter



M Home

Data Analytics

- Dashboard
- Reports
- Cards
- Saved Filters
- Measures
- **₩** Import
- **QI** Quality Improvement
- Practices
- User Management
- Settings
- Resource Centre

## **Risk Stratification**

4,224
Total Active Patients

11,588
Total Population

257
Patients diagnosed with COPD

203
Patients Diagnosed with CKD

473
Total T2DM Patients







