

RMH Department of Diabetes and Endocrinology – A NADC Centre of Excellence

Tips and a Teamwork Test

Spiros Fourlanos MBBS, FRACP, PhD

Dept of Diabetes and Endocrinology Royal Melbourne Hospital






City campus




Royal Park campus



Victorian Comprehensive Cancer Center





The RMH diabetes history

1848 First Victorian Hospital

1926 Nurses diabetes instruction clinic to help people with diabetes give injections

1927 Dr John Williams – Honorary

Physician to the diabetes clinic

1929 Dietitian appointed

1951 Pincus Taft appointed

1961 FIR Martin appointed

1978 Sue North appointed 1st DNE

1980 Len Harrison appointed

Director of Endocrine Laboratory

1984 Richard Larkins appointed

1993 Peter Colman appointed

2017 NADC Centre of Excellence



What is a NADC Centre of Excellence?



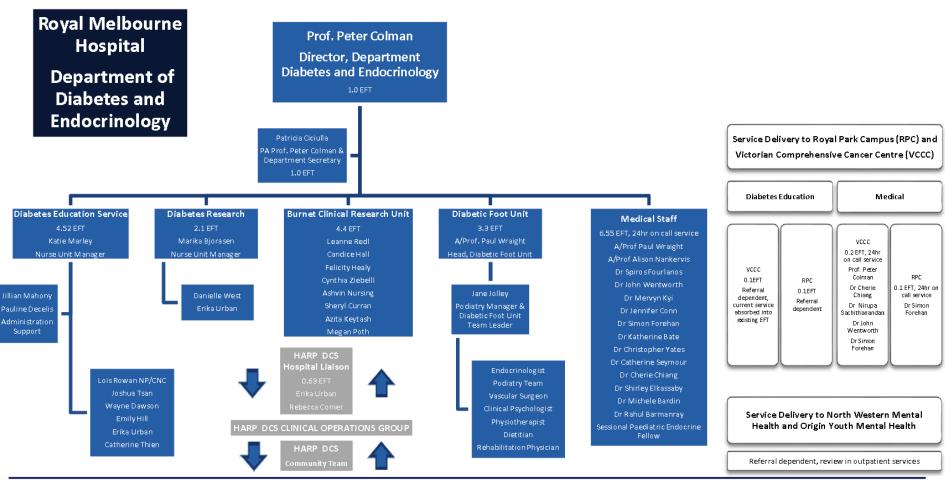


Team-based Application process

- 1. Accreditation application form
- 2. Organisational chart
- 3. Evidence for each criterion
 - Education
 - National influence
 - Research
 - Service Delivery
 - Practice/Policy Development Guidance
- 4. Quality improvement plan



Organisational Chart





Criterion 1: Education & Training

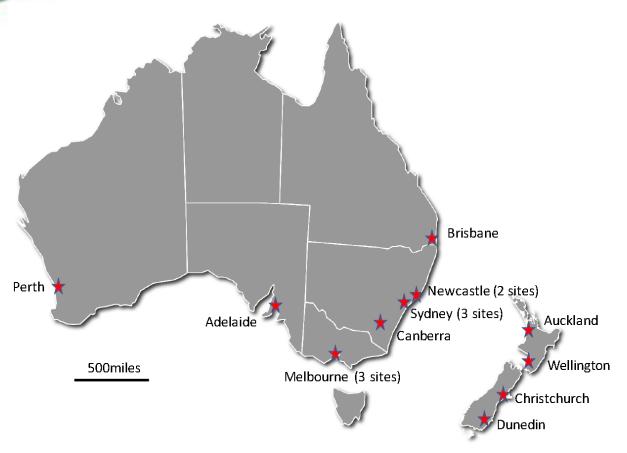
Criterion	Indicators
Internal health professionals	Medical: intern, HMO Nursing:
External health professionals	Programs for GPs and other HCPs
Medical, nursing, allied health students	Lectures, tutorials, syllabus, examiners
Patients/Consumers/Laypeople	Lectures, collaboration with external organisations eg DA, JDRF
Technology	Website, webinar
Certified Training Programs	ADS Pump workshop, John Turtle DAFNE



Criterion 2: National profile

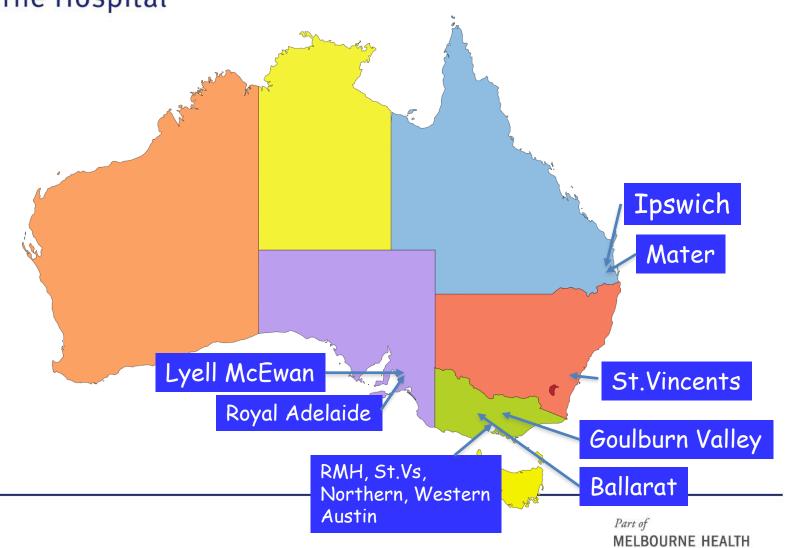


TrialNet ANZ sites





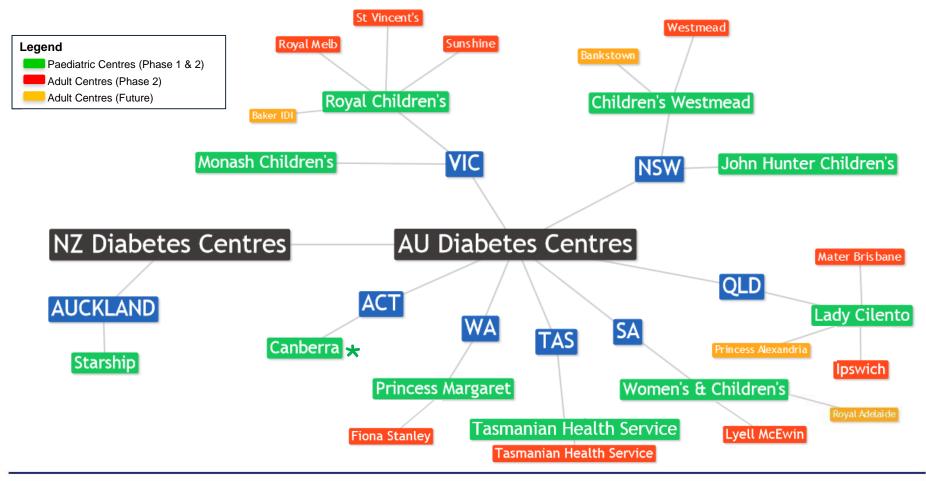
Biogrid Diabetes Sites



First in Care, Research and Learning



Partnership with diabetes organisations ADDN Sites



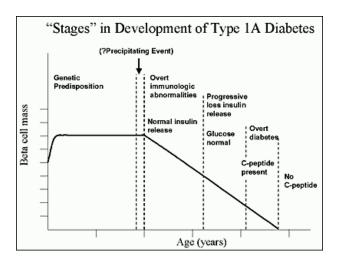


Criterion 3: Research

Novel research the pathogenesis of type 1 diabetes

The Royal Melbourne Hospital

















DIRECT

Sotagliflozin LX4211-312 (inTandem3)

















Carolina – Linagliptin v Glimepiride CV safety

First in Care. Research and Learning

Part of MELBOURNE HEALTH



Criterion 4: Service Delivery

The Paramount role of Diabetes Education Services & Clinical Nutrition



Inpatient Service



Specialist Outpatient Clinic Consultations



Individual Outpatient Consultations




Ambulatory Insulin Stabilisation Program



Pump and Diabetes Technology



Continuous Glucose Monitoring



Quality Improvement and Research




Health Professional Education and Training



Insulin pump firsts











Diabetic Foot Unit



Head of UnitA/Prof Paul Wraight

First in Care

• Interdisciplinary service for diabetes related foot complications, a leading cause for hospital admission for people with diabetes.

DFU- Hospital

Inpatient & outpatient service

- Endocrinologist
 - Podiatrists
- Vascular surgeon
- Rehabilitation physician
 - Orthotist
 - Psychology
 - Dietitian

Podiatrists can easily transfer between services as they work at multiple sites

DFU- Community

RMH Podiatrists work at:

- Coburg (Merri)
- •Fawkner (Merri)
- Niddrie (cohealth)

Diabetes educator co-consult

Community Wound CNC Care Coordination



Criterion 5: Practice and Policy Development Guidance

Criterion	Indicators			
Quality improvement studies	Activity and outcomes monitored regularly			
Consumer engagement	Consumer forum			
Routine data collection	Diabetes database			
National and International meeting attendance	ADS, ADEA, ADA, EASD			
Regular review organisational policies	Hospital process			
Involved in national guidelines and position statements	ADS			



COE application A coordinator's perspective

Time commitment

- Initial NADC accreditation process (expression of interest form)
- 3-4 months (applications open every 2 years)
- Team priority (buy in from all staff members)

Collating information

- Familiarise with documentation early (well before commence)
- Collating documentation is the CHALLENGING aspect
- Senior medial and nursing coordinators
- Regular reminders of priority and deadlines (department meetings)
- Improve general activity documentation for future applications



The benefits of applying for NADC COE

Immediate benefits

- Reflection
- Integration (team awareness of total activity)
- Streamlining (greater symmetry in approach work)
- Celebration

Medium-term benefits

- Lobbying hospital executive, govt, funders
- Future Direction

Benchmarking is the future of diabetes care in Australia





Informing patients, supporting clinicians, driving improvements

Home Our reports

Find hospitals

Compare hospitals

About the data

About MyHospitals

Search for hospital

Find a hospital by name or location





About MyHospitals

About the MyHospitals website

» MyHospitals overview

How to use this website

About the AIHW

Glossary

MyHospitals overview

MyHospitals is a government-owned website that has been set up to ensure the entire Australian community has easy access to nationally consistent and comparable performance information for public and private hospitals.

The information on this site is for members of the public, clinicians including doctors and nurses, academics and researchers, hospital and health service managers, journalists and others.

The site allows you to view the performance of more than 1,000 public and private hospitals against indicators such as waiting times in emergency departments or for some types of surgery, rates of bloodstream infections acquired in hospital, the length of time patients spend in hospital after being admitted for various conditions or procedures, and other indicators.

View the full list of indicators.

You can use MyHospitals to:

- · Search for a hospital by state or postcode
- · View a hospital's profile and the services a hospital offers
- · See how a hospital performs against health performance indicators
- . See changes in results for a hospital over time
- · Compare a hospital's results with similar hospitals or peers
- · Download Hospital Performance reports


(ALL ;)	ALL ‡	ALL ‡	Rate per 10,000 bed days All bloodstream infections				
Hospital	State 🍵	Peer group	2012-13	2013-14	2014–15	2015-16	2016-17
☐ Major hospitals		Major hospitals	1.37	1.33	1.13	1.03	1.09
Austin Hospital [Heidelberg]	Vic	Major hospitals	1.21	1.25	0.99	0.80	0.46
Prince of Wales Hospital	NSW	Major hospitals	1.65	1.40	0.74	0.53	0.58
Royal Melbourne Hospital [Parkville]	Vic	Major hospitals	1.69	1.35	1.09	0.84	0.65
Flinders Medical Centre	SA	Major hospitals	0.97	0.67	0.67	0.78	0.72
St Vincents Hospital	NSW	Major hospitals	1.43	2.38	1.03	0.48	0.78
The Prince Charles Hospital	Qld	Major hospitals	0.52	0.75	0.88	0.79	0.84
Concord Hospital	NSW	Major hospitals	0.97	1.24	1.06	0.90	0.88
Royal Brisbane & Women's Hospital	Qld	Major hospitals	1.99	2.23	1.75	1.13	0.92
Royal Prince Alfred Hospital	NSW	Major hospitals	1.01	1.28	1.00	1.40	0.97
The Canberra Hospital	ACT	Major hospitals	1.46	1.07	1.10	1.24	1.01
University Hospital Geelong	Vic	Major hospitals	1.28	0.67	0.82	0.81	1.03
Liverpool Hospital	NSW	Major hospitals	1.24	1.30	1.11	1.23	1.04
Royal North Shore Hospital	NSW	Major hospitals	1.66	1.24	0.94	0.68	1.04
Gold Coast University Hospital	Qld	Major hospitals	1.44	0.56	0.61	0.75	1.08
Royal Perth Hospital Wellington Street Campus	WA	Major hospitals	1.11	1.93	1.65	1.30	1.09
Princess Alexandra Hospital	Qld	Major hospitals	1.40	1.20	1.55	0.96	1.10
Westmead Hospital	NSW	Major hospitals	1.65	1.55	1.29	1.08	1.10
Royal Darwin Hospital	NT	Major hospitals	1.09	1.26	0.81	0.80	1,12
Royal Hobart Hospital	Tas	Major hospitals	0.88	0.93	0.60	0.85	1.14
St George Hospital NSW	NSW	Major hospitals	1.49	1.48	1.74	0.99	1.17
Fiona Stanley Hospital	WA	Major hospitals			1.55	1.08	1.27
Wollongong Hospital	NSW	Major hospitals	1.50	0.60	1.48	1.43	1.27
Sir Charles Gairdner Hospital	WA	Major hospitals	1.34	1.66	0.94	1.75	1.29
The Alfred	Vic	Major hospitals	1.39	1,13	1.44	1.12	1.29
John Hunter Hospital	NSW	Major hospitals	1.77	1.68	1.13	1.36	1.41
St Vincent's Hospital [Fitzroy]	Vic	Major hospitals	1.01	1.47	1.11	0.89	1.42
Nepean Hospital	NSW	Major hospitals	1.88	1.36	1.15	1.35	1.43
Monash Medical Centre [Clayton]	Vic	Major hospitals	1.81	1.69	0.76	0.86	1.46

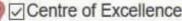
First in Care, Research and Learning


NADC Member Centre Locations




RMH is a team within a bigger National Diabetes Team


















Team Spirit and Staff Recognition























First in Care, Research and Learning





First in Care, Research and Learning





- 'Talent wins games, but teamwork and intelligence win championships'
 Michael Jordan
- 'Alone we can do so little, together we can do so much' Helen Keller
- 'As iron sharpens iron, so one person sharpens another' *Proverbs 27:17*